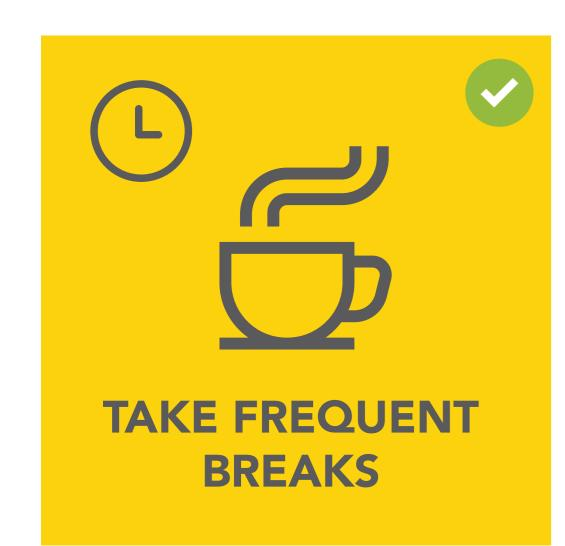
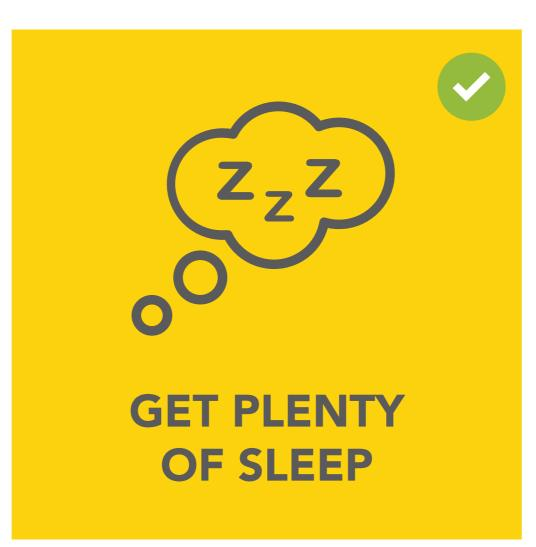



FATIGUE MANAGEMENT












Fatigue will affect your alertness, your performance, your health, your mood and most importantly your safety.

Warning signs of fatigue

- Head-nodding, drowsiness
- Inability to keep eyes open
- Constant yawning
- Poor concentration
- Slow reaction time





For more Workplace Health & Safety tools and information visit eml.com.au/resources





we help people get their lives back